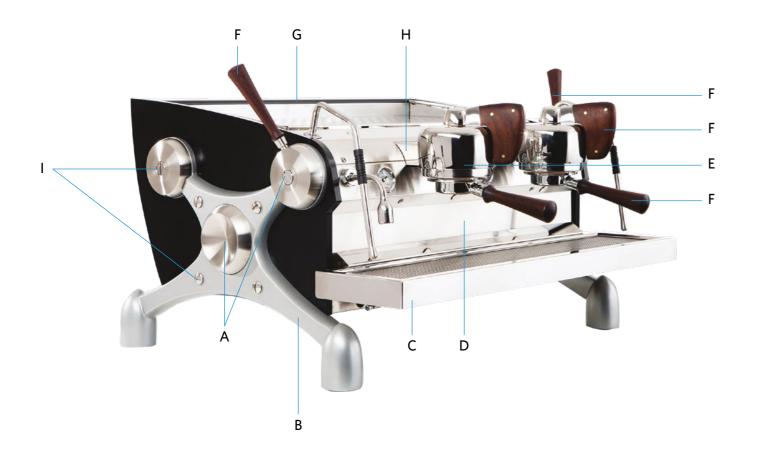


ZIVX Z

ESPRESSO CUSTOM PRICE LIST US 2022



- A Hubs/Dummies
- B X Legs
- C Drip Tray
- D Front Panel
- E Group Cap
- Wood Actuators
- G Cup Rail
- H Neck Cover
- l Hardware

All prices in USD.


Prices subject to change and do not include shipping and tax.

Effective as of January 2022.

INDEX

ESPRESSO CUSTOM PRICELIST US 2022

- 4 | Body Options
- 10 | Back Panel Options
- 4 | X Legs Options
- 18 | Other Options
- 20 | Wood Options
- 22 | Types of Wood
- 24 | Available Colors



SLAYER ESPRESSO

In 2007 Slayer Espresso was birthed with only one mission: *Make Coffee Better*. That mission is ongoing and unwavering.

Created by coffee professionals for coffee professionals, Slayer exists to create the best coffee experience for the barista, technician and guest. Handcrafted from Seattle, Slayer is intentionally designing to be elegant from every angle.

Our revolutionary products have been provoking innovation in coffee and elevating the worldwide standard for specialty.

BODY OPTIONS



BODY OPTIONS *

WHERE	HOW	PRICE (USD)		
		1 GROUP	2 GROUP	3 GROUP

Powder Coat



Sides and Back Panel	Any Color	550	660	660

Plated & Polished



Sides and Back Panel	Chrome, Nickel, Black Nickel	1.430	1.760	1.760
----------------------	---------------------------------------	-------	-------	-------

Plated & Grained



Chrome, Nickel, Black Nickel Nickel	20
-------------------------------------	----

Powder Coat Stainless Drip Tray & Cup Tray



1	Drip Tray and Cup Tray	Any Color	440	440	440

V	VHERE	HOW	PRICE (USD)		
			1 GROUP	2 GROUP	3 GROUP

Powder Coat Front Stainless Body Panels



2pcs, Front Upper and Front Lower	Any Color	330	330	330

Powder Coat Group Neck Cover



1pc (per group)	Any Color	60	60	60

Powder Coat Group Cover and Screw



1pc Group Cover 3pcs Screws (per group)	Any Color	550	550	550

Acrylic Side Panels



Side Panels	Clear	1.760	N/A	N/A

WHERE	HOW	PRICE (USD)
		1 GROUP 2 GROUP 3 GROUP

Glass*



^{*} Powder coating in BK08 Black is stock option
* For specific color request, please consult Slayer's personnel

^{*} For "Glass option", please indicate the finish of Clips & Rails



THE NEW EXTRACTION


Slayer Espresso is the gateway to flavor profiling.

Patented flow control, enabled by a precision needle valve gives you the ability to manipulate and transform the flavor of espresso.

With pre-brew, Slayer Espresso accepts – even prefers – a range of particle size that no other machine can tolerate.

This manual technique creates real, perceptible changes in taste and aroma. It is no mere stunt of engineering.


BACK PANEL OPTIONS



BACK PANEL OPTIONS

WHERE	HOW	F	PRICE (USD)	
		1 GROUP	2 GROUP	3 GROUP

Acrylic Window



Standard or Custom				
Cutout layered with Acrylic	Clear	N/A	3.300	3.300

Powder Coat Logo



Logo powder coated				
onto rear panel of machine, includes a base powder coat color	Any Color	N/A	1.650	1.650

Shadowbox Logo



Logo cut into rear body panel with shadowbox & LED back lighting; up to 8"x8"	-	N/A	1.100	1.100
ир to о хо				



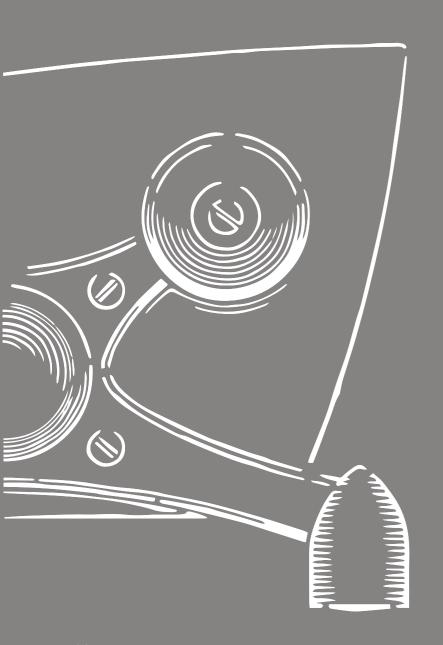
ELEGANCE IN ACTION

Some equipment is meant to go unnoticed or to remain hidden, but the espresso machine is a stage.

Slayer invites baristas to participate in the theater of making coffee for their customers.

Hand-crafted components and highly customizable features combine to create an unforgettable experience on both sides of the bar.

X LEGS OPTIONS



X LEGS OPTIONS *

	X LEGS C	PTION	15 *		
	WHERE	HOW	PRICE (USD)		
			1 GROUP	2 GROUP	3 GROUP
Powder Coat					
	X Legs (not inc. Hubs and Hardware)	Any Color	500	500	500
Sandblasted					
	X Legs (not inc. Hubs and Hardware)	-	0	0	0
Plated & Polished	ł				
	X Legs (not inc. Hubs and Hardware)	Chrome, Nickel, Black Nickel	1.430	1.650	1.650
Polished					
	X Legs (not inc. Hubs and Hardware)	-	1.100	1.100	1.100

WHERE	HOW		PRICE (USD)	
		1 GROUP	2 GROUP	3 GROUP

Powder Coat Hubs



	6pcs round metal 12pcs screws	Any Color	280	280	280
--	----------------------------------	-----------	-----	-----	-----

Plated & Polished Hubs




6pcs round metal 12pcs screws	Chrome, Nickel, Black Nickel	830	830	830



^{*} Powdercoating in GR06 Silver is stock option
* For specific color request, please consult Slayer's personnel

OTHER OPTIONS



OTHER OPTIONS

	OTHER OPTIC	NS		
	HOW	PRICE (USD)		
		1 GROUP	2 GROUP	3 GROUP
Powder Coat Boil	ler			
	Any Color	N/A	440	440
Plate & Polish Bo	iler			
	Plate & Polish Chrome, Nickel, Black Nickel	N/A	1,650	1,650
Powder Coat Log	o on Boiler			
BALTHASAR	Any Color (included one base color for boilers)	N/A	1,050	1,050
Powder Coat Spa	ır*			
intazza	Any Color	N/A	440	440

*Standard spar is BK08 Black

WOOD OPTIONS

WOOD OPTIONS*


	TIER		PRICE (USD)	
		1 GROUP	2 GROUP	3 GROUP
Actuator & Portafilt	er Set			
	1	430	610	790
	2	550	790	1.030
	3	670	970	1.280
Wood-railed Cup Tr	ay			
	1	1.340	1.420	1.460
A RIVER	2	1.390	1.470	1.510
	3	1.460	1.540	1.580

^{*} See wood options on pag. 22

^{*} European Ash is stock wood for Actuator & Portafilter Set

TYPES OF WOOD

Tier 1



Tier 2



Tier 3



^{*} European Ash is stock wood for Actuator & Portafilter Set

AVAILABLE COLORS





CUSTOM BUILDS

Your coffee and your space are the products of careful preparation and creative effort. Why not take your gear just as seriously? As the world's leading custom espresso machine manufacturer, we know personalization.

All 3 models in the Slayer Espresso series can be personalized to your specifications.































SLAYERESPRESSO.COM



SLAYERESPRESSO



SLAYERESPRESSO

Make Coffee Better

ニトヘイヒマ

P +1 206 284 7766 | F +1 206 284 7766 sales@slayerespresso.com 6133 6th Ave S. Seattle, WA 98108